o ICOM

IC-F5330D IC-F6330D

VHF AND UHF DIGITAL TRANSCEIVERS

йсом

IEOM INE

P4

QWXYZ

Space Saving, Flexible Installation PoE Remote-Control Mobile Radio

The IC-F5330D/F6330D series offers a flexible and unique installation solution that allows the main unit (RF unit) and remote-controller (PoE PD, Power over Ethernet Powered Device) to be connected using an Ethernet cable, and can be extended up to 100 m, 328 ft with an inexpensive Cat 5e LAN cable. The remote-controller uses a Commandmic[™] with excellent operability and a high contrast black LCD.

0 ICOM

()

Flexible Installation Using an Ethernet Cable Between the Main Unit and Commandmic™

Loud and Intelligible Audio Even in Noisy Environment

Input / Output Interface for External Devices with Optional D-SUB Accessory Cable

Dual Mode Operation – IDAS™ Digital Mode and Analogue FM Mode

400 – 520 MHz Wide Frequency Coverage (IC-F6330D UHF version)



IC-F5330D

IC-F5330D•IC-F6330D

General Features

- 136-174, 400-520 MHz versions
- 128 Channels / 8 Zones
- Two-piece configuration Commandmic[™] + black box main unit
- Commandmic[™] is powered from the main unit through an Ethernet cable*
- * Extendable up to 100m, 328 ft. (Cat 5e LAN cable user supplied).
- High contrast, wide viewing angle, black background display on the Commandmic[™]
- 1700 mW (typical) audio output from the Commandmic[™]
- MIL-STD-810 G shock, vibration, temperature and more
- IPX4 water splash resistance for the Commandmic™
- DTMF autodial memories capability

Operating Mode

- NXDN[™] conventional
- NXDN™ Type-D single-site trunking
- NXDN[™] simulcast
- NXDN[™] multi-site conventional over IP network
- Analogue mode

Digital Functions (Voice and Data)

- PTT ID and ANI
- Over-the-Air Alias (OAA) displays the caller's name without programming
- Individual, Group and All call
- Late entry for Group call
- Status call and Polling call
- Short data messages
- Call alert
- Radio check (RX only)

Analogue Functions

- CTCSS and DTCS tone
- 2-Tone and 5-Tone
- MDC functions; PTT ID, Emergency (TX/RX), Radio check (RX), Stun (RX), Revive (RX)
- BIIS PTT ID transmission

Security and Safety

- Digital voice scrambler
- Emergency call and Lone worker
- Remote monitor (RX)
- Radio Kill, Stun and Revive (RX)

Scan Functions

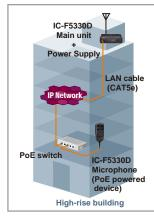
- Priority scan monitors one or two priority channels while scanning non-priority channels
- Voting scan automatically selects the optimal repeater site

Hardware Features

- Set an IP address for main unit and Commandmic[™]
- GPS receiver connection with optional ACC cable
- Optional D-SUB connector, OPC-2078/OPC-1939, for external PTT, channel, horn, ignition switch, and dimmer control, according to programming*
 - * No digital modulation "IN" when using accessory cables.



Optional OPC-2078 installation image



Flexible Installation with a PoE Switch and IP Network

Using a PoE (Power over Ethernet) switch (as the power supply to the microphone) and an IP network, you can easily install the IC-F5330D series into a building*.

In this installation scenario, you don't have to worry about the distance between the main unit and the Commandmic[™]. Also, as the main (RF) unit can be installed close to the antenna, cable loss is kept to a minimum.

* In-building usage is not available in some countries.

IC-F5330D·IC-F6330D

		IC-F5330D	IC-F6330D		
GENERAL					
Frequency coverage		136–174 MHz	400–520 MHz 400–512 MHz		
Number of channels		128 channels/8 zones			
Type of emission*	USA, EXP 50 W/45 W	16K0F3E (25 kHz)*/11K0F3E (12.5 kHz)/4K00F1E, F1D (6.25 kHz)			
* Depending on the version)	EXP 25 W	16K0F3E (25 kHz)/14K0F3E (20 kHz)/8K50F3E (12.5 kHz)/4K00F1E, F1D (6.25 kHz)			
Power supply requirement	USA, EXP 50 W/45 W	13.6 V DC nominal			
	EXP 25 W	13.2 V DC nominal			
Current drain (approx.)	Tx (High)	14 A Max. (50 W/45 W) 7 A Max. (25 W)			
	Rx (Max./Standby)	2.5 A Max./500 mA Max.			
	USA, EXP 50 W/45 W	50 Ω (SO-239)			
Antenna impedance	EXP 25 W	50 Ω (BNC)			
Operating temperature range		-30 °C to +60 °C, -22 °F to +140 °F			
Dimensions (W×H×D)		Main unit: 150 × 45 × 161.8 mm. 5.9 × 1.8 × 6.4 in			
Projections not included)		Mic: $60.8 \times 134.8 \times 35.5$ mm, $2.4 \times 5.3 \times 1.4$ in			
Weight (approx.)		Main unit: 1.2 kg, 2.4 lb			
		Mic: 250 g, 8.8 oz			
FRANSMITTER					
Output power (rated)	USA, EXP 50 W/45 W EXP 25 W	50 W, 25 W, 5 W (Hi, L2, L1) 25 W, 10 W, 5.8 W (Hi, L2, L1)	45 W, 25 W, 4.5 W (Hi, L2, L1) 25 W, 10 W, 5.8 W (Hi, L2, L1)		
Frequency stability		±1.0 ppm			
	USA, EXP 50 W/45 W	80 dB typ.			
Spurious emissions		0.08 μW (typ.) (≤ 1 GHz) 0.03 μW (typ.) (> 1 GHz)			
	EXP 25 W				
Audio harmonic distortion (AF 1 kHz 40% deviation)		0.6%	% typ.		
FM Hum and Noise (without CCITT filter)		80/70 dB typ. (W/N)	76/70 dB typ. (W/N)		
SK error		1.4%	% typ.		
RECEIVER					
Sensitivity	Analogue 12 dB SINAD	0.22 µV (-120 dBm) typ. (W/N)			
	(USA, EXP 50/45 W)	0.22 μν (-120 ubiii) iyp. (νν/iν)			
	Analogue 20 dB SINAD	-5.0/-5.0/-2.0 dBµV emf typ. (W/M/N)			
	(EXP 25 W)				
	Digital 5% BER USA, EXP 50 W/45 W	-5.0 dBµV emf typ.			
Adjacent channel selectivity	EXP 25 W	83/58/73 dB typ. (W/N/D) 83/83/79/73 dB typ. (W/M/N/D)	76/58/69 dB typ. (W/N/D) 76/76/74/69 dB typ. (W/M/N/D)		
Spurious response rejection		83/83/79/73 dB typ. (W/M/N/D) 80 dB typ.	75 dB typ.		
Analogue (USA, EXP 50/45 W)		76 dB typ.	75 dB typ. 74 dB typ.		
ntermodulation rejection	(EXP 25 W)	69 dB typ.	69 dB typ.		
	Digital	74 dBµV emf typ.	74 dBµV emf typ.		
Hum and noise		60/52 dB typ. (W/N) 55/52 dB typ. (W/N)			
	Internal SP				
AF output power	(Commandmic™)	1.7 W typ. (at 5% distortion, 8 Ω load)			
	External SP	4.2 W typ. (at 5% distortion, 4 Ω load)			

All stated specifications are subject to change without notice or obligation. Measurements made in accordance with TIA-603 (USA/EXP) or EN 300-086, EN 301-166 (EUR/EXP). * 25 kHz bandwidth is no longer available for FCC Part 90 licensees for USA versions.

Applicable U.S. Military Specifications & IP Rating

Standard	MIL 810G			
Standard	Method	Procedure		
Low Pressure	500.5	I, II		
High Temperature	501.5	I, II		
Low Temperature	502.5	I, II		
Temperature Shock	503.5	I-C		
Solar Radiation	505.5	I		
Humidity	507.5	П		
Vibration	514.6	Ι		
Shock	516.6	I, IV		

Also meets equivalent MIL STD 810 -C, -D, -E and -F.

Ingress Protection Standard

Water Resistance for Commandmic™

Supplied accessories:

Commandmic[™]
DC power cable

• Mounting bracket kit

Microphone hanger

Icom Inc.

IPX4 (Water resistance)

IC-F5330D·IC-F6330D

EXTERNAL SPEAKERS


SP-30: External speaker. 20 W rated input power
SP-35/L: Compact external speaker
SP-35 cable length: 2 m, 6.6 ft
SP-35L cable length: 6 m, 19.7 ft



SP-30

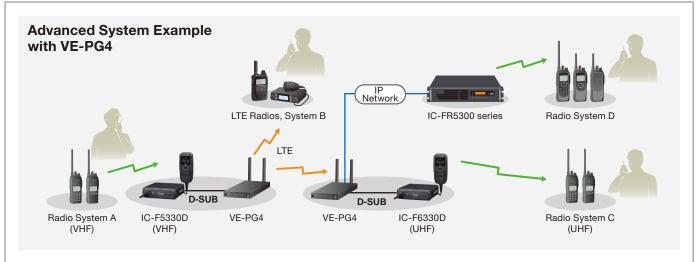
SP-35/L

ACC CABLES



DC POWER CABLES

OPC-2478: DC power cable (20 A, 3 m for 45/50 W version) OPC-2479: DC power cable (10 A, 3 m for 25 W version)



The VE-PG4 is a versatile RoIP (Radio over IP network) gateway unit, which interconnects the IC-F5330D series with other radio systems, even when the systems are using different bands*.

As shown in the example, any transmission from the "Radio System A" is bridged to other radio systems, so the radio user in the "Radio System A" can talk to all connected radio users in the figure.

* Cross band operation may be prohibited in some countries.

Please check the legal requirements in your country before installation.

lcom and the lcom logo are registered trademarks of lcom Incorporated (Japan) in Japan, the United States, the United Kingdom, Germany, France, Spain, Russia, Australia, New Zealand and/or other countries. IDAS, IDAS logo and COMMANDMIC are trademarks of lcom Incorporated. NXDN is a trademark of lcom Incorporated and JVC KENWOOD Corporation. All other trademarks are the properties of their respective holders.

Icom Inc. 1-1-32, Karmirr	ninami, Hirano-Ku, Osaka 547-0003, Japan Phone	e: +81 (06) 6793 5302 Fax: +81 (06) 6793 0013	www.icomjapan.com
Icom America Inc.	Icom (Europe) GmbH	Icom (Australia) Pty. Ltd.	Your local distributor/dealer:
www.icomamerica.com	www.icomeurope.com	www.icom.net.au	
Icom Canada	Icom Spain S.L.	Shanghai Icom Ltd.	
www.icomcanada.com	www.icomspain.com	www.bjicom.com	
Icom Brazil E-mail: sales@icombrazil.com	Icom (UK) Ltd. www.icomuk.co.uk		

Icom France s.a.s. www.icom-france.com